

# MW4363074CEMFG

## Aquia IV<sup>®</sup> Cube WASHLET<sup>®</sup>+ C2 Two-Piece Toilet - 1.28 & 0.8 GPF

#### FEATURES

- Concealed supply connection for seamless installation
- DYNAMAX TORNADO FLUSH<sup>®</sup> utilizes 360° cleaning power to reach every part of the bowl
- Ultra high-efficiency dual flush 1.28 & 0.8 GPF (4.8 & 3.0 LPF)
- CEFIONTECT<sup>®</sup> ceramic glaze prevents debris and mold from sticking to ceramic surfaces
- Design of the bowl reduces water flow resistance resulting in a quieter flushing sound
- Completely skirted design for a sleek and understated look that's easier to clean
- UNIVERSAL HEIGHT
- 12" Rough-in
- Chrome plated trip lever
- Elongated front bowl and WASHLET+ C2 and tank set
- EWATER+® auto-cleans wand
- On-demand remote function cleans wand with EWATER+
- PREMIST® of bowl before each use
- Convenient arm control panel

#### **MODELS & COMPONENTS**

- MW4363074CEMFG (#01)
  - With CEFIONTECT ceramic glaze, WASHLET+ C2 CT446CUFGT40
  - Elongated bowl with CEFIONTECT ST436EMA
  - Tank and cover only
  - SW3074T40
  - WASHLET+ C2
  - 9AU321-A WASHLET adapter

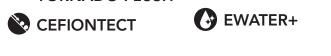
#### **Optional Components**

- TSU08W.10
- 10" Unifit Rough-In
- **TSU08W.14** 14" Unifit Rough-In

## COLORS/FINISHES

• #01 Cotton





#### **PRODUCT SPECIFICATION**

The two-piece, ultra high-efficiency, DYNAMAX TORNADO FLUSH toilet shall be dual flush 1.28 GPF/0.8 GPF. Toilet shall have CEFIONTECT ceramic glaze, elongated front bowl, high profile tank, UNIVERSAL HEIGHT, complete skirted bowl and chrome push-button. Toilet shall be TOTO Model MW4363074CEMFG#01.

See SW3074T40 Specification Sheet for details on included WASHLET.

#### CODES/STANDARDS

- Meets and exceeds ASME A112.19.2/CSA B45.1, ASME A112.19.14
- Certifications: IAPMO(cUPC<sup>®</sup>), EPA WaterSense, State of Massachusetts, and others
- Code Compliance: UPC, IPC, NSPC, NPC Canada, and others
- Legislative Compliance: California Green Building Code, City of Los Angeles Water Efficiency Ordinance, and others
- Complies with CA Prop 65 warning requirements



# MW4363074CEMFG

### Aquia IV<sup>®</sup> Cube WASHLET<sup>®</sup>+ C2 Two-Piece Toilet - 1.28 & 0.8 GPF

#### **SPECIFICATIONS**

Water Use	1.28 & 0.8 GPF (4.8 & 3.0 LPF)
Flush System	DYNAMAX TORNADO FLUSH®
Min. Water Pressure	8 psi (Flowing)
Water Surface	5-5/8" x 4-1/8"
Trap Diameter	2-1/2"
Rough-in	12" (10" & 14" Optional)
Trap Seal	2-1/8"
Warranty	One Year Limited Warranty
Material	Vitreous China
Shipping Weight	CT446CUFGT40 85 lbs
	ST436EMA 29 lbs
Shipping Dimensions	CT446CUFGT40 30-3/4"L x 17-3/8"W x 20-1/2"H
	ST436EMA 17-1/4"L x 7-7/8"W x 17-1/2"H

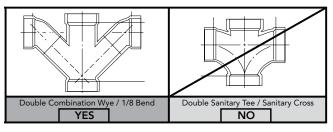
See SW3074T40 Specification Sheet for details on included WASHLET.

#### TOTO recommends the use of a nationally listed, double sanitary tee-wye only, in vertical waste stat

**INSTALLATION NOTES** 

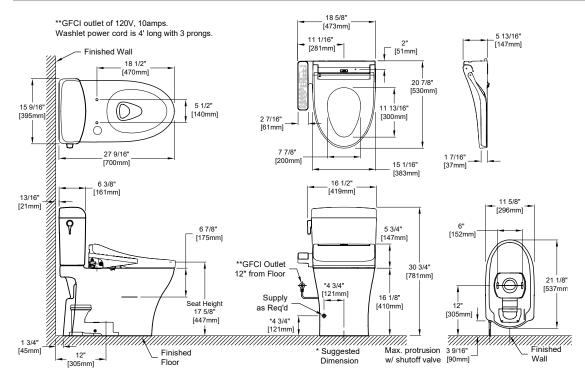
Back-to-Back Toilet Installations:

double sanitary tee-wye only, in vertical waste stacks, in accordance with the stipulations noted in the majority of nationally recognized plumbing codes.



To maintain adequate wall gap between the back of the tank and wall, mount the floor flange at a nominal 12" rough-in distance.

#### DIMENSIONS



## 

These dimensions and specifications are subject to change without notice